World Journal of Zoology 7 (4): 338-346, 2012 ISSN 1817-3098 © IDOSI Publications, 2012 DOI: 10.5829/idosi.wjz.2012.7.4.6659

Sex Ratio, Length-Frequency Distributions and Morphometric Relationships of Length-Length and Length-Weight for Spiny Eel, *Macrognathus aculeatus* in the Ganges River, NW Bangladesh

¹Md. Mosaddequr Rahman, ^{1,2}Md. Yeamin Hossain, ¹Md. Akhtar Hossain, ²Ferdous Ahamed and ²Jun Ohtomi

¹Department of Fisheries, Faculty of Agriculture, University of Rajshahi, Rajshahi 6205, Bangladesh ²Faculty of Fisheries, Kagoshima University, 4-50-20 Shimoarata, Kagoshima 890-0056, Japan

Abstract: The present study describes the sex ratio, length-frequency distribution (LFD), length-weight relationship (LWR) and length-length relationship (LLR) of *Macrognathus aculeatus* wild population from the Ganges River, northwestern Bangladesh. Sampling was done using traditional fishing gears including cast net, square lift net, conical trap, monofilament fixed gill net and fish barrier during February 2011 to January 2012. For each individual, the total length (TL) and standard length (SL) were measured by digital slide calipers. Individual body weight (BW) was also taken by a digital balance. A total of 254 specimens ranging from 9.20-19.71 cm TL and 5.10-28.60 g BW were investigated in this study. The LFD showed that the 16-16.99 cm TL size group was numerically dominant. The sex ratio (male: female) was found to be 1:1.35. The overall sex ratio was significantly differed from the expected value of 1:1 (df = 1, χ^2 = 5.69, P<0.05). The coefficient *b* of the LWRs indicated negative allometric growth (b□3.00) for males, females and combined gender of *M. aculeatus* in the Ganges River. Further, LLRs were highly correlated (r²=0.992). These results will be convenient for fishery biologists and ecologists to recommend suitable guidelines for sustainable fishery management and conservation of its numerous stocks in the Padma River and neighboring countries.

Key words: Sex Ratio • Length Frequency Distribution • Length-Weight Relationship • Length-Length Relationship • Ganges River • Macrognathus aculeatus

INTRODUCTION

The spiny eel, Macrognathus aculeatus is one of the common species among Mastacembeliformes. It is widely distributed in Bangladesh, China, India, Indonesia, Korea Rep., Laos, Malaysia, Nepal, Singapore, Taiwan, Thailand and Viet Nam [1-11]. M. aculeatus is known as spiny eel in Australia, tara baim in Bangladesh, timanttipuikkokala in Finland, augenfleck-Stachelaal, asiatischer tachelaal in Germany, gachi in India, nga-mwendo in Myanmar, gerit, silih, silih cina, berod in Indonesia, trey Chhlaunh in Cambodia, pa lot in Laos, gainchi in Nepal, Pla lod jud, Pla lod in Thailand, Dlugonos ciernisty in Poland [12]. The spiny eel inhabits mainly in medium to large-sized rivers but also abundantly found in lowland wetlands, peats, canals, beels, ponds and available in brackish water within tidal influence as well [13, 14]. M. aculeatus is an economically important species and preferred by the consumers of the Asian countries as a table fish [15] and also seen in aquarium trades [16]. The demand of the species always exceeds the supply and the supply mostly depends on the capture resources [15].

The length-weight relationship is extensively used in the analysis of fishery data, mostly due to the difficulty and time required to record weight in the field [17]. The relationship is frequently used to convert growth-inlength equations for prediction of weight-at-age and use in stock assessment models [18], to compute condition indices [19] and for life history and morphological comparison of populations from different regions [20]. As length and weight of fish are among the important morphometric characters, they can also be used for the purpose of taxonomy and ultimately in fish stock assessment [21]. Moreover, length-length relationships (LLRs) are also vital for comparative growth studies [22].

Corresponding Author: Md. Yeamin Hossain, Faculty of Fisheries, Kagoshima University, Shimoarata 4-50-20, Kagoshima 890-0056, Japan. Tel/Fax: +81-99-286-4152.

Although length-weight relationships have been extensively studied throughout the world [23-33], studies on M. aculeatus is still scarce. However, a few studies have been conducted on different aspects of M. aculeatus including length-weight relationship [34], reproductive biology [35], captive breeding [36], length-weight and length-length relationship in the Mathabhanga River, Bangladesh [37], larval rearing under different condition [15]. Nevertheless, detailed studies on biology including sex ratio, length-frequency distribution (LFD), length-weight relationship (LWR) and length-length relationship (LLR) are evidently lacking from the Ganges River. Subsequently, the aim of the present paper was to carry out the first complete and comprehensive description of the sex ratio, LFD, LWR and LLR of M. aculeatus from the Ganges River, NW Bangladesh.

MATERIALS AND METHODS

Study Site: The present study was conducted in the lower part of the Ganges River, NW Bangladesh also known as the Padma River. The Ganges originates in the Gangotri glacier of the Himalayan and enters into Bangladesh from India at Shibganj Upazila of Chapai Nawabganj district (Latitude 24° 65' N; Longitude 88° 06' E) where becomes known as the Padma River.

Sampling: Samples of *M. aculeatus* were collected during daytime (8:00-17:00) on a seasonal basis (Pre monsoon: May, Monsoon: July and Post-monsoon: October) from fisherman catch landed at the fish landing centers, from Binodpur to Godagari, Rajshahi (Latitude 24° 46' N; Longitude 88° 32' E), NW Bangladesh during February 2011 to January 2012. Fish were usually caught using the traditional fishing gears for example cast net (jhaki jal), square lift net (tar jal), conical trap (dughair), monofilament fixed gill net (Current jal) and fish barrier (Thaga). Samples were instantly preserved with ice in the fish landing area and fixed with 5% formalin on arrival in the laboratory. Identification of samples was made depending on the morphometric and meristic characteristics according to [12, 38]. For each individual, total length (TL) and standard length (SL) were measured to the nearest 0.01 cm using digital slide calipers and whole body weight (BW) was taken on a digital balance with 0.01 g accuracy.

Length-Weight and Length-Length Relationships: The length-weight relationship was calculated using the

expression: $W = aL^b$, where the W is the weight (g) and L is the total length (cm), or standard length (cm). Parameters a and b were estimated by linear regression analysis based on natural logarithms: $\ln(W) = \ln(a) + b \ln(L)$. Additionally, 95% confidence limits of a, b and the coefficient of determination r^2 were estimated. In order to confirm whether b values obtained in the linear regressions were different from the isometric value (b = 3), a t-test was applied, expressed by the equation according to [39]: $t_s = (b-3) / s_b$, where t_s is the *t*-test value, *b* the slope and s_b the standard error of the slope (b). The comparison between obtained values of t-test and the respective tabled critical values allowed for the determination of the *b* values statistically significant and their inclusion in the isometric range (b=3) or allometric range (negative allometric; b < 3 or positive allometric; b>3). In this study, prior to the regression analysis of ln BW on ln TL or ln SL, ln-ln plots of length and weight values were performed for visual inspection of outliers, with extremes being excluded from the regression analyses. Additionally, TL vs. SL relationship was estimated by linear regression [40].

Statistics Analyses: Statistical analyses were performed using Microsoft® Excel-add-in-DDXL and GraphPad Prism 5. All data were checked for homogeneity of variance. Tests for normality was conducted by visual assessment of histograms and box plots and confirmed using the Shapiro-Wilk normality test. Where the normality assumption was not met, the non-parametric Mann-Whitney U test was used to compare two variables between the sexes. A Chi-square test was used to identify the sex-ratio divergence from the expected value of 1:1 (male: female). In addition, the parameters *a* and *b* of the LWR was compared by the analysis of covariance (ANCOVA). All statistical analyses were considered significant at 5% (P<0.05).

RESULTS

Sex Ratio: Out of the 254 specimens (male=108; female=146; male: female = 1: 1.35) of *M. aculeatus* sampled in the Ganges River, northwestern Bangladesh during this study, 42.5% were males and 57.5% were females. The overall sex ratio was significantly differed from the expected value of 1:1 (df = 1, χ^2 = 5.69, P<0.05). The TL dependent sex ratio is shown in Table 1. The chi-square test indicated that females outnumbered males from 16.00 to 20.00 cm TL, but that males were predominant from 9.00 to 11.00 cm TL.

Table 1: The total length dependent sex ratio (male: female = 1:1) of *Macrognathus aculeatus* (Hamilton, 1822) in the Ganges (Padma) River, northwestern Bangladesh

	Number of specimens					
Length class (TL, cm)	Male	Female	Total	Sex ratio (Male/ Female)	χ^{\Box} (df=1)	Significance
9.00 - 9.99	3	1	4	1: 0.33	1.00	ns
10.00 - 10.99	6	2	8	1: 0.33	2.00	ns
11.00 - 11.99	10	7	17	1: 0.70	0.53	ns
12.00 - 12.99	11	23	34	1: 2.09	4.24	*
13.00 - 13.99	15	9	24	1: 0.60	1.50	ns
14.00 - 14.99	6	4	10	1: 0.67	0.40	ns
15.00 - 15.99	17	25	42	1: 1.47	1.52	ns
16.00 - 16.99	28	45	73	1: 1.61	3.96	*
17.00 - 17.99	12	25	37	1:2.08	4.57	*
18.00 - 18.99	0	3	3	-	3.00	*
19.00 - 20.99	0	2	2	-	2.00	ns
Overall	108	146	254	1: 1.35	5.69	*

ns, not significant; *, significant at 5% level ($\chi^{\Box}_{1,0.05} = 3.84$) and **, 1% level ($\chi^{\Box}_{1,0.01} = 6.63$)

Table 2: Descriptive statistics on the length (cm) and weight (g) measurements of the *Macrognathus aculeatus* (Hamilton, 1822) in the Ganges (Padma) River, northwestern Bangladesh

Measurements	Sex	n	Min	Max	Median	Q_1	Q_3	IQR
Total length (cm)	Male	108	9.35	17.87	15.35	12.81	16.31	3.50
	Female	146	9.20	19.71	16.22	13.38	16.87	3.49
	Common gender	254	9.20	19.71	15.72	13.07	16.77	3.69
Standard length (cm)	Male	108	8.47	16.35	14.03	11.82	15.05	3.22
	Female	146	8.40	17.94	14.90	12.33	15.41	3.07
	Common gender	254	8.40	17.94	14.33	12.03	15.33	3.30
Body weight (g)	Male	108	5.55	23.85	16.28	9.93	18.10	8.18
	Female	146	5.10	28.60	17.60	12.10	20.17	8.07
	Common gender	254	5.10	28.60	16.95	11.45	19.55	8.10

n, sample size; Min, minimum; Max, maximum; Q1, first quartile (25% Percentile); Q3, third quartile (75% Percentile); IQR, inter-quartile range (Q3- Q1).

Length Frequency Distribution: A total of 254 specimens of *M. aculeatus* were analyzed from the Padma River in this study. Sample size, minimum and maximum lengths, minimum and maximum body weight, first quartile (O_1) , third quartile (Q_3) , inter-quartile range (IQR) for male, female and combined gender are presented in Table 2 and Figs. 1 to 4. The TL ranged from 9.35 cm to 17.87 cm for males and 9.20 cm to 19.71 cm for females of M. aculeatus. On the other hand, SL ranged from 8.87 cm to 16.35 cm for males and 8.40 cm to 17.94 cm for females. The TL frequency distribution showed that the males and females of M. aculeatus were not normality distributed (Shapiro-Wilk normality test; P<0.01) in the Ganges River during this study. Thus, the Mann-Whitney U-test showed that the TL-frequency distribution was significantly different (Two tailed, Mann Whitney U = 6087, P = 0.002) between males (median = 15.35 cm, 25%) percentile = 12.81 cm, 75% percentile = 16.31 cm) and females (median = 16.22 cm, 25% percentile = 13.38 cm, 75% percentile = 16.87 cm). The LFD also revealed that 16-16.99 cm TL class constituted highest number of individuals for both male and female in the Ganges River.

Furthermore, BW of *M. aculeatus* varied from 5.55 g to 23.85 g for males and 5.10 g to 28.60 g for females. The results of BW frequency distribution also showed that the males and females of *M. aculeatus* were not normality distributed (Shapiro-Wilk normality test; P<0.01) in the Padma River during this study. Thus, the Mann-Whitney U-test showed that BW of females (median = 16.28 g, 25% percentile = 9.93 g, 75% percentile = 18.10 g) was significantly higher (Two tailed, Mann-Whitney U = 5909, P<0.001) than that for males (median = 17.60 g, 25% percentile = 12.10 g, 75% percentile = 20.17 g).

Length-Weight Relationship: Sample sizes (*n*), regression parameters and 95% confidence intervals for *a* and *b* of the LWR, coefficients of determination (r^2) and growth type of *M. aculeatus* are given in Table 3 and Figs. 5 and 6. The calculated *b* values for the LWRs were found as 2.27, 2.22 and 2.26 for males, females and combined gender respectively incase of total length and 2.22, 2.21 and 2.23 for males, females and combined gender respectively while considering standard length. The calculated *b* for

Table 3: Descriptive statistics and estimated parameters of the length-weight relationships of the *Macrognathus aculeatus* (Hamilton, 1822) in the Ganges (Padma) River, northwestern Bangladesh

			Regression j	Regression parameters								
Equation	Sex	n	а	b	95% CL of a	95% CL of b	r^2	t _s	*GT			
$BW = a \times TL^{b}$	М	108	0.0324	2.27	0.0250 - 0.0418	2.17 - 2.36	0.954	- 5.66	A-			
	F	146	0.0374	2.22	0.0302 - 0.0464	2.14 - 2.30	0.955	- 7.12	A-			
	С	254	0.0336	2.26	0.0286 - 0.0395	2.20 - 2.32	0.956	- 8.94	A-			
$BW = a \times SL^{b}$	Μ	108	0.0448	2.22	0.0343 - 0.0587	2.12 - 2.33	0.944	- 5.75	A-			
	F	146	0.0479	2.21	0.0381 - 0.0602	2.12 - 2.29	0.945	- 6.78	A-			
	С	254	0.0447	2.23	0.0376 - 0.0530	2.16 - 2.29	0.946	- 8.79	A-			

n, sample size; M, male; F, female; C, common gender; BW, body weight; TL, total length; SL, standard length; *a*, intercept; *b*, slope; CL, confidence limit; r^2 , coefficient of determination; GT, growth type; A-, negative allometric growth; [* based on Sokal and Rohlf (1987): $t_s = (b-3) / s_b$, where t_s is the t-test value, *b* the slope and s_b the standard error of the slope (*b*)]

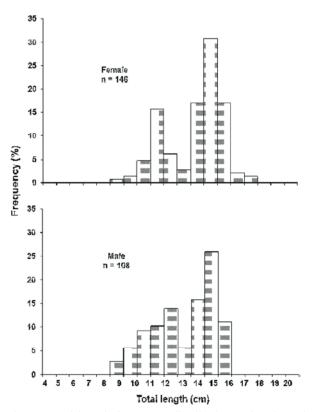


Fig. 1: Total length frequency distributions of male and female *Macrognathus aculeatus* (Hamilton, 1822) in the Ganges (Padma) River, northwestern Bangladesh

Length-Length Relationship: Relationship between TL and SL is shown in Table 4 and Fig. 7. The length-length relationship of *M. aculeatus* was found highly correlated and the coefficients of determination being = 0.992 for male, female and combined gender. There were no significant differences in the intercepts and in the slopes (ANCOVA, P>0.05) between the sexes of *M. aculeatus* in the Ganges River for TL vs. SL relationships.

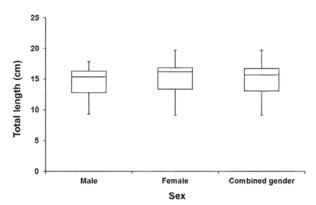


Fig. 2: Box-whiskers plot of total length (cm) for Macrognathus aculeatus (Hamilton, 1822) in the Ganges (Padma) River, northwestern Bangladesh. The horizontal line indicates the medium; box (?) shows the 25–75% of inter-quartiles; and the vertical line represents the range of the values

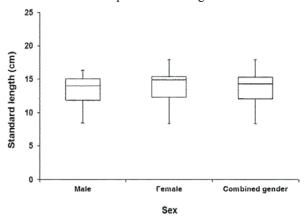


Fig. 3: Box-whiskers plot of standard length (cm) for Macrognathus aculeatus (Hamilton, 1822) in the Ganges (Padma) River, northwestern Bangladesh. The horizontal line indicates the medium; box (?) shows the 25–75% of inter-quartiles; and the vertical line represents the range of the values

Table 4: Descriptive statistics and estimated parameters of the length-length relationships ($TL = p + q \times SL$) of the *Macrognathus aculeatus* (Hamilton, 1822) in the Ganges (Padma) River, northwestern Bangladesh

		Regression pa	Regression parameters							
Sex	n	р	q	95% CL of p	95% CL of q	r^2				
Male	108	0.1864	1.08	-0.0561 to 0.4289	1.06 - 1.10	0.993				
Female	146	0.0477	1.09	-0.1754 to 0.2707	1.08 - 1.11	0.992				
Common gender	254	0.1086	1.09	-0.0515 to 0.2688	1.08 - 1.10	0.993				

n, sample size; TL, total length; SL, standard length; p, intercept; q, slope; CL, confidence limit; r², coefficient of determination

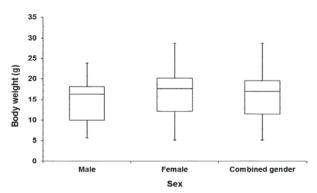


Fig. 4: Box-whiskers plot of body weight (g) for Macrognathus aculeatus (Hamilton, 1822) in the Ganges (Padma) River, northwestern Bangladesh. The horizontal line indicates the medium; box (□) shows the 25–75% of inter-quartiles; and the vertical line represents the range of the values

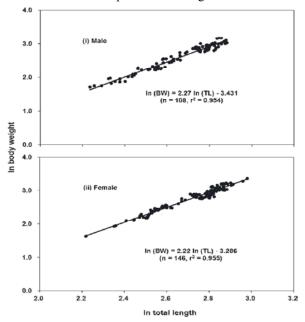


Fig. 5: Relationships (ln W = ln a + b ln L) between body weight (BW) and total length (TL) of (i) male and (ii) female *Macrognathus aculeatus* (Hamilton, 1822) in the Ganges (Padma) River, northwestern Bangladesh

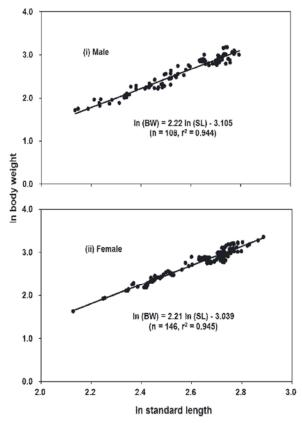


Fig. 6: Relationships (ln W = ln a + b ln L) between body weight (BW) and standard length (SL) of (i) male and (ii) female *Macrognathus aculeatus* (Hamilton, 1822) in the Ganges (Padma) River, northwestern Bangladesh

the LWR indicated negative allometric growth ($t_s = -1.03$, $b \approx 3.00$) in males, females and combined sexes (b < 3.00). However, there were significant differences in the intercepts (ANCOVA, F=5.78, df = 251, P=0.017) but not in the slopes (ANCOVA, F = 0.535, df = 250, P = 0.465) between the sexes of *M. aculeatus* in the Ganges River. The regression models showed that there were no significant differences between observation and prediction growth patterns in males and females (ANCOVA, P>0.05).

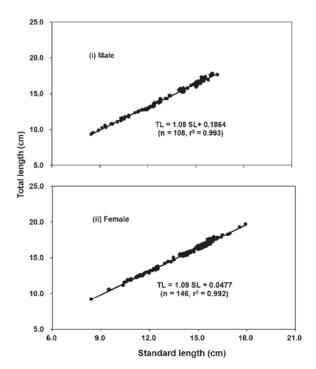


Fig. 7: Relationships ($TL = a + b \times SL$) between standard length (SL) and total length (TL) of (i) male and (ii) female *Macrognathus aculeatus* (Hamilton, 1822) in the Ganges (Padma) River, northwestern Bangladesh

DISCUSSION

Sex Ratio: Departure from a 1:1 sex ratio is not expected for most aquatic (fin- and shellfish) species, although some finfish and prawn populations may show a strong bias in this ratio [41]. In this study, the male and female sex ratio was 1:1.35 which differed significantly from the expected value of 1:1. Lack of adequate information on sex ratio of this species restrains the comparison with other studies. However, an increase in sex ratio with body size has been documented for other species, possibly due to the high mortality of males and greater longevity of females [41]. Additionally, differences in growth between sexes, sexual dimorphism and migration may also be factors. No sexual dimorphism was found in the present study. Therefore, the increase of the sex ratio with size might be related to different growth between sexes.

Length-Frequency Distribution: This study sampled 254 specimens with various body sizes using traditional fishing gears, though it was not possible to catch *M. aculeatus* smaller than 9.20 cm TL during the study

period, which can be ascribed to either the absence of small sized fishes (< 9.20 cm TL) in the populations or selectivity of the fishing gears [41, 42]. The maximum TL of *M. aculeatus* found in this study (23.40 cm) was much lower than the maximum recorded value of 38 cm TL [43]. Shrestha [44] and Vidthayanon [16] reported the maximum TL of *M. aculeatus* in the rivers of Terai and mid hills, India and in Thailand as 25 cm SL which are higher than that found in this study. However, the value found in this study is higher than that recorded by [37] in the Mathabhanga River as 21.80 cm. Present study records maximum weight of the spiny eel as 23.80 g which is way less than the maximum recorded weight of 50 g in Maharashtra, India [3].

These regional dissimilarities in total length probably depend on the ecological conditions in the areas of research. Moreover, water temperature can be directly linked to rates of biological production and food availability, as well as to nekton and plankton species composition, both of which influence fish growth [45, 46]. The differences in the recorded maximum sizes of individuals of *M. aculeatus* in different regions might also be attributed either to the absence of larger-sized individuals in the populations in fishing grounds [41] and/or shrinkage in body size of the formalin-preserved specimens. In addition, the variations in the fishing gear used and the selectivity on the target species may greatly influence the size distribution of the individuals caught resulting in highly biased estimations of the various population parameters including the maximum size [29]. However, Hossain et al. [47] described that the information on maximum length is essential to estimate the population parameters including asymptotic length and growth coefficient of fishes, which is important for fisheries resource planning and management. Nevertheless, the decrease in the maximum sizes of individuals of M. aculeatus landed within the Padma River system signaling the need for urgent measures to conduct extensive studies on this species to provide more information for their management and conservation [42].

Length-Weight Relationship: The parameter b values of LWR vary between 2 and 4, however, values ranging from 2.5 to 3.5 are more common [48, 49]. In general and despite the many variations in fish forms between species, b is close to 3, indicating fish grow isometrically; values significantly different from 3.0 indicate allometric growth [50]. Results showed that the b values of LWR were within the range described by Carlander and Froese [48, 49] suggesting negative allometric growth in the

Padma River, NW Bangladesh. Hossain et al. [37] also reported negative allometric growth for M. aculeatus in the Mathabhanga River, Bangladesh though the b value was a bit higher (b = 2.86) in their study. However, Lazarus et al. [34] recorded the b values as 3.16 for males and 2.97 for females of M. aculeatus. But they didn't take samples from any specific waterbody rather took samples from the market, Tambaram, India. Nonetheless, the LWR in fishes can be affected by several factors including habitat, area, seasonal effect, degree of stomach fullness, gonad maturity, sex, health, preservation techniques and differences in the observed length ranges of the specimen caught [50]. In addition, growth increment, differences in age and stage of maturity [40], food, as well as environmental conditions such as temperature, salinity and seasonality can also affect the value of b for the same species [46], all of which were not accounted in the present study. Since sample of M. aculeatus were collected over an extended period of time, this data are not representative of any particular season, so should be treated only as mean-annual values for comparative purposes.

Length-Length Relationship: The present study revealed highly correlated relationship between TL and SL of *M. aculeatus.* Hossain *et al.* [37] found the relationship between TL and SL as TL = 1.021 SL + 0.771 which is in accordance with the findings of this study. However, statistical analyses revealed no significant differences in LLR between sexes during the study.

CONCLUSION

This study provided basic information on the sex ratio, length frequency distributions, length-weight and length-length relationships based on various body dimensions of *M. aculeatus* from the Padma River, northwestern Bangladesh which would be effective for fishery biologists and conservationists to impose adequate regulations for sustainable fishery management and conservation of its numerous stocks in the region. These results will help in further studies on the population assessment of the species in the Ganges River and surrounding ecosystems.

ACKNOWLEDGEMENTS

We express our gratitude to (i) local fishers (Godagari, Talaimari, Binodpur, Rajshahi, Bangladesh) for collecting the samples, (ii) the Department of Fisheries, University of Rajshahi (Bangladesh) for laboratory facilities and (iii) co-author Md. Akhtar Hossain, Masters of Science, Part-II for his efforts during sampling.

REFERENCES

- Rahman, A.K.A., 1989. Freshwater fishes of Bangladesh. Zoological Society of Bangladesh. Department of Zoology, University of Dhaka, pp: 364.
- Xie, S., Y. Cui and Z. Li, 2001. Small fish communities in two regions of the Liangzi Lake, China, with or without submersed macrophytes, Journal of Applied Ichthyology, 17(1): 89-92.
- Archarya, P. and M.B. Iftekhar, 2000. Freshwater ichthyofauna of Maharashtra State. pp: 136-144. In A.G. Ponniah and A. Gopalakrishnan, (eds.). Endemic fish diversity of Western Ghats. NBFGR-NATP Publication. National Bureau of Fish Genetic Resources, Lucknow, U.P., India, 1: 347.
- Kottelat, M., A.J. Whitten, S.N. Kartikasari and S. Wirjoatmodjo, 1993. Freshwater fishes of Western Indonesia and Sulawesi. Periplus Editions, Hong Kong, pp: 221.
- Kim, I.S., Y. Choi, C.L. Lee, Y.J. Lee, B.J. Kim and J.H. Kim, 2005. Illustrated book of Korean fishes. Kyo-Hak Pub Co. Seoul, (In Korean language), pp: 615.
- Taki, Y., 1974. Fishes of the Lao Mekong Basin, United States agency for international development mission to Laos's Agriculture Division, pp: 232.
- Parenti, L.R. and K.K.P. Lim, 2005. Fishes of the Rajang basin, Sarawak, Malaysia. Raffles Bulletin of Zoology, Supplement, 13: 175-208.
- Roberts, T.R., 1989. The freshwater fishes of Western Borneo (Kalimantan Barat, Indonesia). Memoirs of the California Academy of Sciences, 14: 210.
- 9. Shen, S.C., 1993. Fishes of Taiwan. Department of Zoology, National Taiwan University, Taipei, pp: 960.
- Monkolprasit, S., S. Sontirat, S. Vimollohakarn and T. Songsirikul, 1997. Checklist of fishes in Thailand. Office of environmental policy and planning, Bangkok, Thailand, pp: 353.
- Khoa, T.T. and T.T.T. Huong, 1993. Dinh loai ca nuoc ngot vung dong bang song cuu long. Khoa Thuy San Truong Dai Hoc Can Tho, pp: 3-8.
- Froese, R. and D. Pauly, 2012. Fish Base 2012: World Wide Web electronic publication. Available at: http://www.fishbase.org (accessed on 22 March 2012).

- Bhuiyan, A.L., 1964. Fishes of Dacca. Asiatic Soc. Pakistan, Publ. No. 13, Dacca, pp: 118-119.
- Taki, Y., 1978. An analytical study of the fish fauna of the Mekong basin as a biological production system in nature. Research Institute of Evolutionary Biology Special Publications No. 1: 77. Tokyo, Japan.
- Sahoo, S.K., S.S. Giri, S. Chandra and A.K. Sahu, 2009. Larval rearing of the spiny eel, *Macrognathus aculeatus* (Lacepede) under different rearing conditions: a preliminary study. Indian Journal of Fisheries, 56(1): 47-49.
- Vidthayanon, C., 2002. Peat swamp fishes of Thailand. Office of Environmental Policy and Planning, Bangkok, Thailand, pp: 136.
- 17. Andrade, H.A. and R.O. Camos, 2002. Allometry coefficient variations of the length-weight relationship skipjack tuna (*Katsuwonus pelamis*) caught in the southwest South Atlantic. Fisheries Research, 55: 307-312.
- Pauly, D., 1993. Fishbyte section editorial. ICLARM Quart, Naga, 16: 26.
- Anderson, R. and S. Gutreuter, 1983. Length, weight and associated structural indices. In: Fisheries Techniques, American Fisheries Society. L. Nielsen and D. Johnson, (Eds.). American Fisheries Society, Bethesda, MA, pp: 283-300.
- 20. Petrakis, G. and K.I. Stergiou, 1995. Weight-length relationships for 33 fish species in Greek waters. Fisheries Research, 21: 465-469.
- Goel, C., A. Barat, V. Pande, S. Ali and R. Kumar, 2011. Length weight relationship of snow trout (*Schizothorax richardsonii*) based on linear and non linear models from hill stream of Uttarkhand, India. World Journal of Fish and Marine Sciences, 3(6): 485-488.
- 22. Moutopoulos, D.K. and K.I. Stergiou, 2002. Lengthweight and length-length relationships of fish species from the Aegean Sea (Greece). Journal of Applied Ichthyology, 18: 200-203.
- Jamabo, N.A., A.C. Chindah and J.F. Alfred-Ockiya, 2009. Length weight relation of mangrove prosobranch *Tympanotonus fuscatus* var. *fucatus* (Linnaeus 1758) from the Bonny estuary, Niger Delta, Nigeria. World Journal of Agricultural Sciences, 5: 384-388.
- Drouineau, H., S. Mahevas, M. Bertignac and D. Duplisea, 2010. A length-structure spatially explicit model for estimating hake growth and migration rates. ICES Journal of Marine Sciences, 67(8): 1697-1709.

- Shadi, A., S.D. Mediseh, K. Preeta and Y. Gandomi, 2011. Length-weight relationships for 6 Fish Species from Khuzestan (North of Persian Gulf), Iran. World Journal of Fish and Marine Sciences, 3: 129-131.
- 26. Awong, H., I. Sakri, S. Khalid and A.A. Mohd, 2011. Observation on weight-length relationship of *Priacanthus tayenus* (Richardson, 1846) species in Darvel Bay, Sabah, Malaysia. World Journal of Fish and Marine Sciences, 3: 239-242.
- Hossain, M.Y., M.M. Rahman, B. Fulanda, M.A.S. Jewel, F. Ahamed and J. Ohtomi, 2012. Length-weight and length-length relationships of five threatened fish species from the Jamuna (Brahmaputra River tributary) River, northern Bangladesh. Journal of Applied Ichthyology, 28(2): 275-277.
- Rahman, M.M., M.Y. Hossain, M.A.S. Jewel, M.M. Rahman, S. Jasmine, E.M. Abdallah and J. Ohtomi, 2012. Population structure, length-weight and length-length relationships and condition and form-factor of the pool barb *Puntius sophore* (Hamilton, 1822) (Cyprinidae) from the Chalan Beel, North-central Bangladesh. Sains Malaysiana, 41(7): 795-802.
- Hossain, M.Y., M.M. Rahman, R. Miranda, P.M. Leunda, J. Oscoz, M.A.S. Jewel, A. Naif and J. Ohtomi, 2012. Size at first sexual maturity, fecundity, length-weight and length-length relationships of Puntius sophore (Cyprinidae) in Bangladeshi waters. Journal of Applied Ichthyology, 28(4): 818-822.
- Patimar, R., S. Kiaalvandi and M. Faramarzi, 2012. Length-weight relationship of three fish species of Cyprinidae in Tajan River, Iran. World Journal of Fish and Marine Sciences, 4(5): 509-511.
- Nzeh, C.G. and A. Lawal, 2012. Condition factor, gonadosomatic index and sex ratio of the family Mormyridae from a small lake in Ilorin, Nigeria. World Journal of Zoology, 7(2): 102-105.
- 32. Gharaei, A., 2012. Morphometric and meristic studies of snow trout *Schizothorax zarudnyi* (Nikolskii, 1897) as a threatened endemic fish. World Journal of Fish and Marine Sciences, 4(4): 426-429.
- 33. Ikenweiwe, N.B., A.A. Idowu, S.O. Ayoola and A.O. Davies, 2011. Length-weight relationship of some selected fish species of Lekan-Are Lake, Ogun State, Nigeria. World Journal of Fish and Marine Sciences, 3(5): 403-409.

- Lazarus, R.J. and P.S.R. Reddy, 1986. On the lengthweight relationship of the little-known lesser spiny eel, *Macrognathus aculeatus* (Bloch) (Pisces: Mastacembelidae). Proceedings of Indian academy of Science (Animal Science), 95(4): 423-427.
- Nabi, M.R. and M.A. Hossain, 1996. Reproductive biology of the fresh-water spiny eel *Macrognathus aculeatus* (Bloch). Bangladesh Journal of Zoology, 24: 115-120.
- Das, S.K. and N. Kalita, 2003. Captive breeding of peacock eel, *Macrognathus aculeatus*. Aquaculture Asia, 8: 17-21.
- Hossain, M.Y., Z.F. Ahmed, P.M. Leunda, A.K.M.R. Islam, S. Jasmine, J. Oscoz, R. Miranda and J. Ohtomi, 2006. Length-weight and length-length relationships of some small indigenous fish species from the Mathabhanga River, southwestern Bangladesh. Journal of Applied Ichthyology, 22(4): 301-303.
- Talwar, P.K. and A.G. Jhingran, 1991. Inland fishes of India and adjacent countries. A.A. Balkema, Totterdam, 1: 541.
- Sokal, R.R. and F.J. Rohlf, 1987. Introduction to Biostatistics. 2nd edn. New York: Freeman Publication.
- Hossain, M.Y., Z.F. Ahmed, P.M. Leunda, S. Jasmine, J. Oscoz, R. Miranda and J. Ohtomi, 2006. Condition, length-weight and length-length relationships of the Asian striped catfish *Mystus vittatus* (Bloch, 1794) (Siluriformes: Bagridae) in the Mathabhanga River, southwestern Bangladesh. Journal of Applied Ichthyology, 22(4): 304-307.
- Hossain, M.Y., J. Ohtomi, J. Ahmed, S. Jasmine and R.L. Vadas, 2012. Life-history traits of the Monsoon River prawn *Macrobrachium malcolmsonii* (Milne-Edwards, 1844) (Palaemonidae) in the Ganges (Padma) River, northwestern Bangladesh. Journal of Freshwater Ecology, 27(1): 131-142.

- 42. Hossain, M.Y., M.M. Rahman, A.S. Jewel, Z.F. Ahmed, F. Ahmed, B. Fulanda, E. M. Abdallah and J. Ohtomi, 2012. Conditions- and form-factor of the five threatened fishes from the Jamuna (Brahmaputra River distributary) River, Northern Bangladesh. Sains Malaysiana, 41(6): 671-678.
- Smith, H.M., 1945. The fresh-water fishes of Siam, or Thailand. Bull. United States National Museum, 188: 633.
- Shrestha, J., 1994. Fishes, fishing implements and methods of Nepal. Smt. M.D. Gupta, Lalitpul Colony, Lashkar (Gwalior), India, pp: 150.
- Colerbook, J.M., 1982. Continuous plankton records: phytoplankton, zooplankton and environment, northeast Atlantic and North Sea, 1958-1980. Oceanologica Acta, 5: 473-480.
- 46. Weatherley, A.H. and H.S. Gill, 1987. The biology of fish growth. Academic Press, London, UK.
- 47. Hossain, M.Y., Z.F. Ahmed, A.B.M.S. Islam, S. Jasmine and J. Ohtomi, 2010. Gonadosomatic index-based size at first sexual maturity and fecundity indices of the Indian River shad Gudusia chapra (Clupeidae) in the Ganges River (NW Bangladesh). Journal of Applied Ichthyology, 26(4): 550-553.
- Carlander, K.D., 1969. Handbook of freshwater fishery biology, The Iowa State University Press, Ames, IA, 1: 752.
- Froese, R., 2006. Cube law, condition factor and weight-length relationships: history, meta-analysis and recommendations. Journal of Applied Ichthyology, 22: 241-253.
- Tesch, F.W., 1971. Age and growth. In: W.E. Ricker (Ed.), Methods for assessment of fish production in fresh waters. Blackwell Scientific Publications, Oxford, pp: 99-130.